



Exit Tickets: Fill in the missing rhythm







Exit Tickets:

I use exit tickets at the end of my lessons. It's a great way to let students apply the concept we worked on in the lesson. They are great way to check for understanding.

There are 2 tickets on a page. Just print out what you need and cut the page in half. I have included a copy with colored clipart and a copy that is black and white only.

I give students 3-5 minutes at the end of class to work on them. I only print out one class set (30) and then I put them in half sheet protectors. Students use dry erase markers to write in their answers. When they are done I will take a picture of their work. I have my students erase their answers after I have taken a picture of it.

I bought the half sheet protectors on Amazon https://www.amazon.com/gp/product/B0006HVCZO/ref=oh_a ui_detailpage_o00_s00?ie=UTF8&psc=l



Resources Used are from:



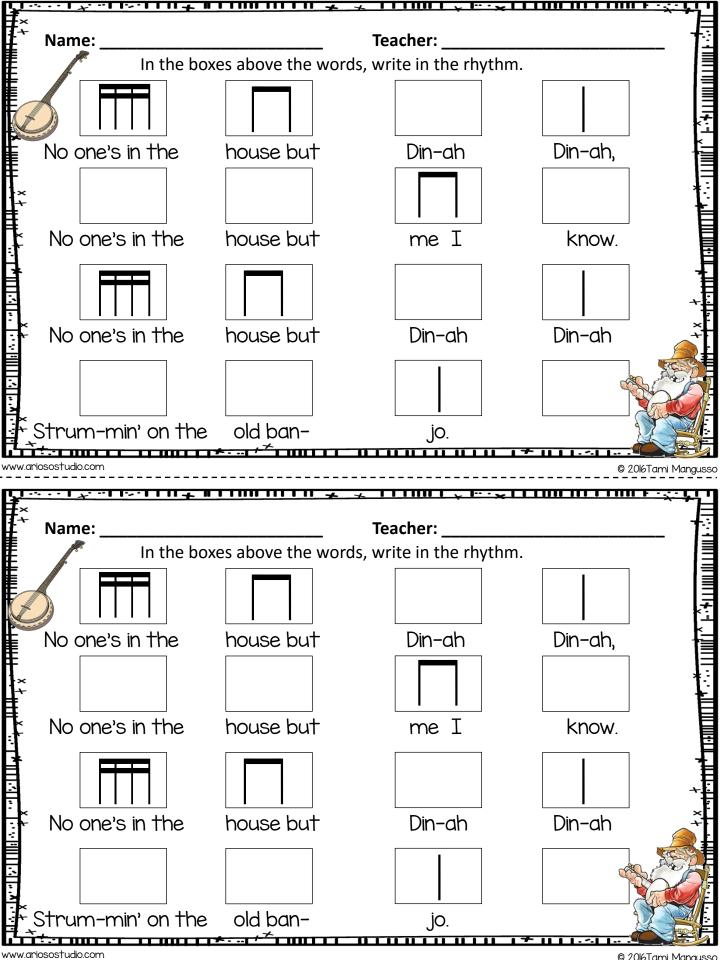


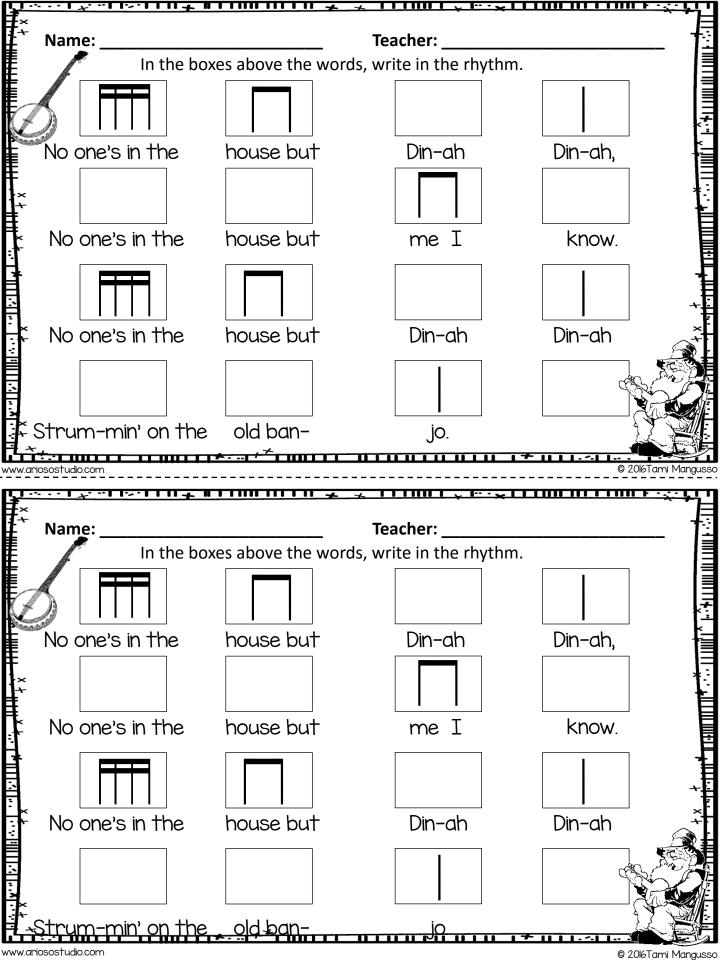




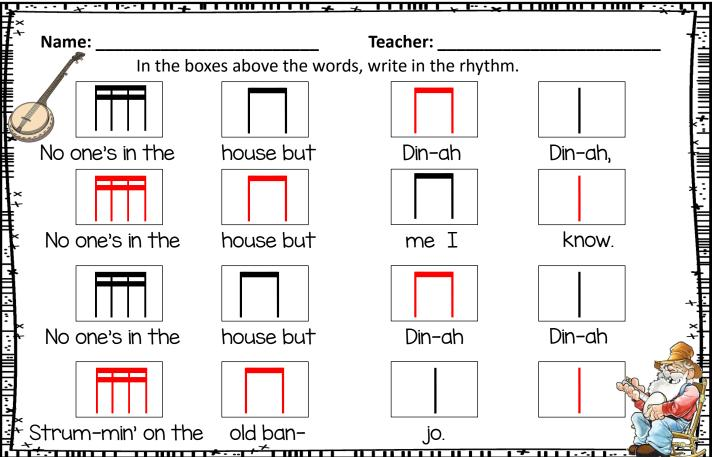
DJ Inkers

All of these can be found on www.teacherspayteachers.com





Answer Key



ww.ariosostudio.com

© 2016Tami Mangusso